THANK YOU!

Thank you for your downloading this product! I hope you love this resource as much as we do.

Please contact me if you have any questions at all michala@keepingmykiddobusy.com

I am always happy to help.

Let's be friends! Click any of the buttons below.



TERMS OF USE

All pages in this resource are © Keeping My Kiddo Busy, LLC 2020

This license is for individual use only. If you wish to share with another teacher, please direct them to my store. If an entire school or district intends to use this resource, please purchase the appropriate license.

It is strictly forbidden by the DMCA to sell or share this resource on any website. If you are a teacher, you may upload and share this resource with your students on your password protected virtual classroom.

TpT Keeping My Kinders Busy keepingmykiddobusy.com



Graphics and font thanks to:

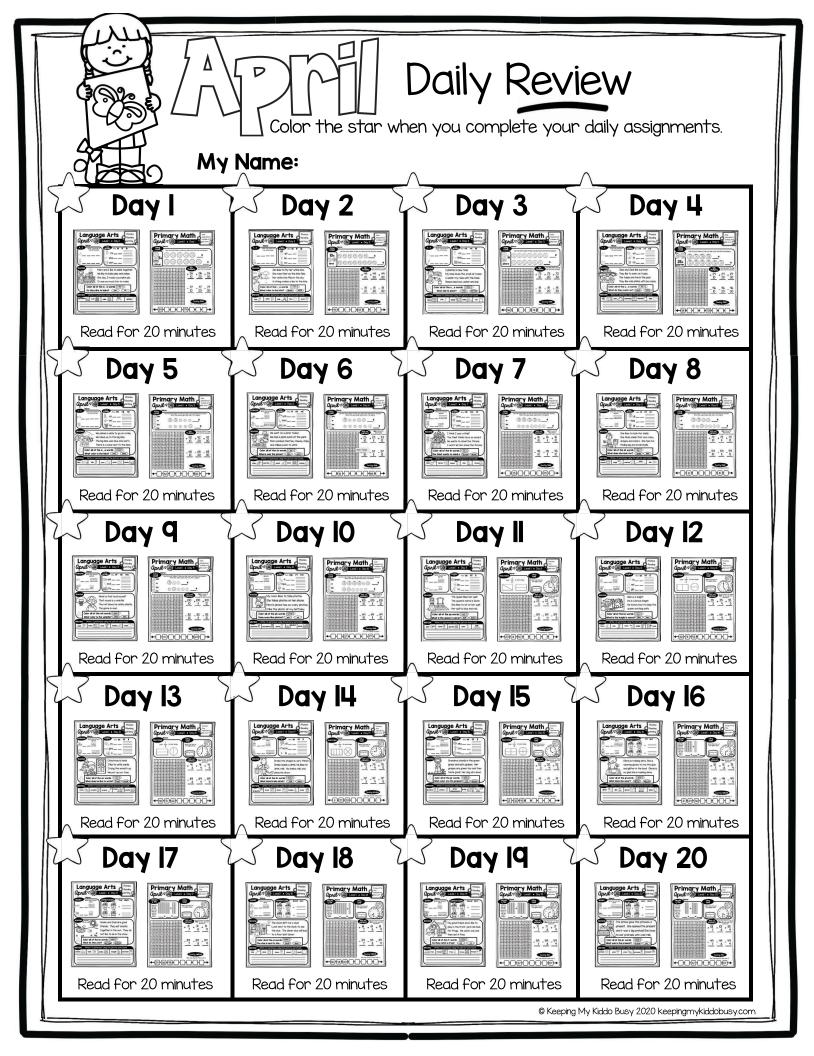











Away with the Pixels

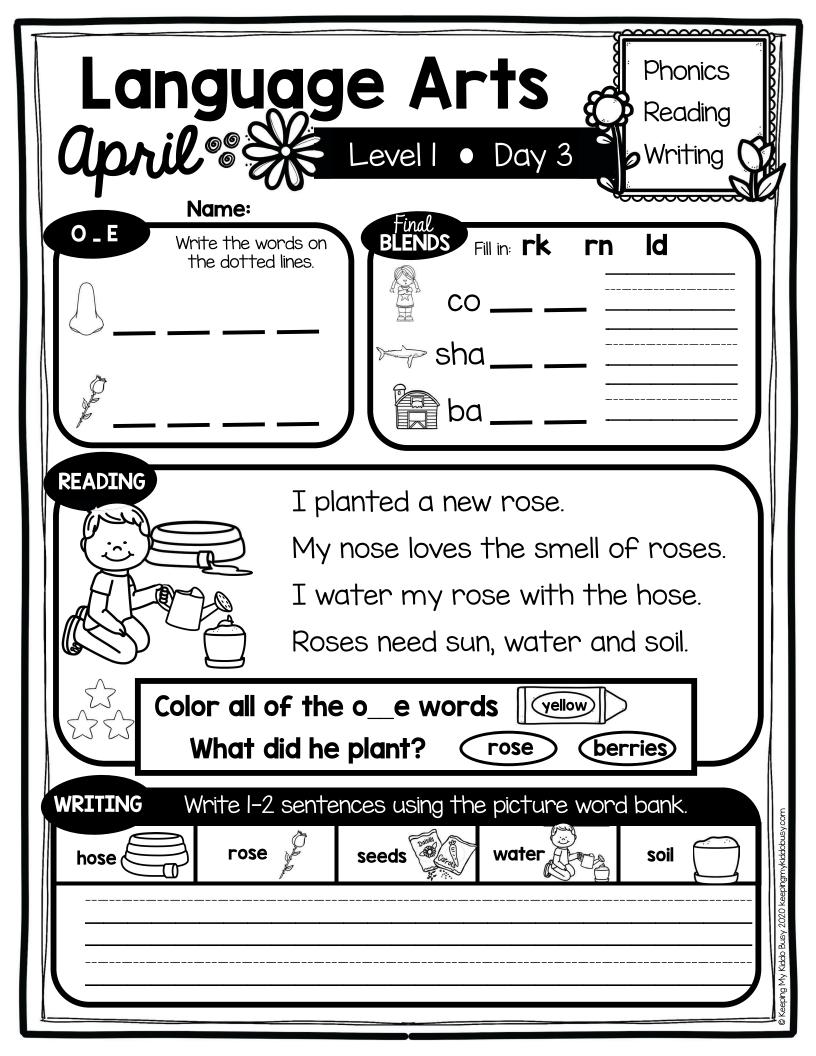



Level I • Day I Name: Final
A - E Write the words on the dotted lines. Image: She in the dotted lines. Image: She interval in the dotted lines. Image: She interval in the dotted lines. Image: She interval interv
READING Mom and I like to bake together. We like to bake pies and cakes. One day, I made a pumpkin pie. It was so much fun to make.
Color all of the a_e words blue Do they like to bake? yes no WRITING Write I-2 sentences using the picture word bank.
ingredients oven image: cake image: bowl spatula












Level 1 • Day 4 Name:	A COULDER
U = E Write the words on the dotted lines. Image: Second state of the dotted lines. Fill in: rn rt rd Image: Second state of the dotted lines. Image: Second state of the dotted lines. Image: Second state of the dotted lines. Image: Second state of the dotted lines. Image: Second state of the dotted lines. Image: Second state of the dotted lines. Image: Second state of the dotted lines. Image: Second state of the dotted lines. Image: Second state of the dotted lines. Image: Second state of the dotted lines. Image: Second state of the dotted lines. Image: Second state of the dotted lines. Image: Second state of the dotted lines. Image: Second state of the dotted lines. Image: Second state of the dotted lines. Image: Second state of the dotted lines. Image: Second state of the dotted lines. Image: Second state of the dotted lines. Image: Second state of the dotted lines. Image: Second state of the dotted lines. Image: Second state of the dotted lines. Image: Second state of the dotted lines. Image: Second state of the dotted lines. Image: Second state of the dotted lines. Image: Second state of the dotted lines. Image: Second state of the dotted lines. Image: Second state of the dotted lines. Image: Second state of the dotted lines.	
READING Jess and Jack like summer. They like to swim on tubes. The tubes are fun in the pool. They like cold drinks with ice cubes.	
Color all of the u_e words What do they swim on? cubes tubes WRITING Write I-2 sentences using the picture word bank. ball pool with swimming with tube word bank	Muhusv.com
	© Keepina Mv Kiddo Busv 2020 keepinamvkid



Langue April S	Level 1 • Day 5	Phonics Reading Writing
A_E White the work the dotted li		rp rd
READING	We picked a date to go We hiked up to the big l The big lake was blue an There is a cave next to	ake. nd warm.
What color	f the a_e words for a straight for a	blue
WRITING Write I-2 s	sentences using the picture w cave picnic picnic	family

