### THANK YOU!

Thank you for your downloading this product! I hope you love this resource as much as we do.

Please contact me if you have any questions at all michala@keepingmykiddobusy.com

I am always happy to help.

Let's be friends! Click any of the buttons below.













### TERMS OF USE

- All pages in this resource are © Keeping My Kiddo Busy, LLC 2020
- This license is for individual use only. If you wish to share with another teacher, please direct them to my store. If an entire school or district intends to use this resource, please purchase the appropriate license.
- It is strictly forbidden by the DMCA to sell or share this resource on any website. If you are a teacher, you may upload and share this resource with your students on your password protected virtual classroom.

TpT Keeping My Kinders Busy keepingmykiddobusy.com

Away with the Pixels

CLASSROOMS

Graphics and font thanks to:











#### How To Use This

## Print & Teach Pack

It is so nice to have students on a schedule and routine, so they know what to expect each day. This print and teach pack does just that!


These monthly packs create a routine that is easy to follow and there is almost no prep for you.

So many standards are covered each day in a spiraling format, so students do not constantly ask you for help and directions. They recognize the activities and the format every day. Once a week (every five days) a new standard is introduced that they may need assistance with, but then this stays the same for the entire week.

This builds their confidence and helps them master skills and standards quickly.




20 days included for each month



Students
color the star
when they
complete the
assignment.
They fill up their
stars each day.

Structured,
standards based
activities every single day!
Teachers and students
love this routine.



Both school and home activities are included. Cut out and glue which tasks you want your student to complete each day. You can also handwrite an activity in each box or simply leave them blank. This makes it easy to differentiate for students or if you homeschool.



# Picture Key



rat



hat



bat



hen



men



pen



vet



net



jet



hit



sit



kit



pop



mop



hop



rub



cub



tub



run



sun

# Picture Key



bun



rug



bug



hug



bag



tag



rag



car



jar



far



fan



ran



van



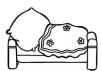
mad



pad



sad



bed



red

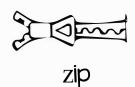


wed



lip

# Picture Key









pig



wig



More/Less
Place Value
Fact Families
Shapes



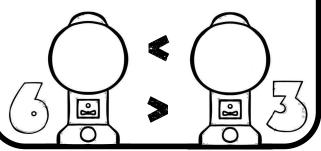


¿Level K • Day I

Name:

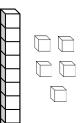
MORE On LESS

Draw the correct number of gum balls.
Color the machine that has more.



PLACE VALUE

Count how many tens sticks.
Count how many ones.



tens ones

FACT FAMILIES

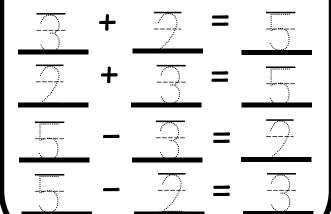
Use the numbers shown to write fact families.



5

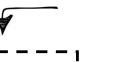


2

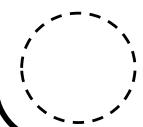


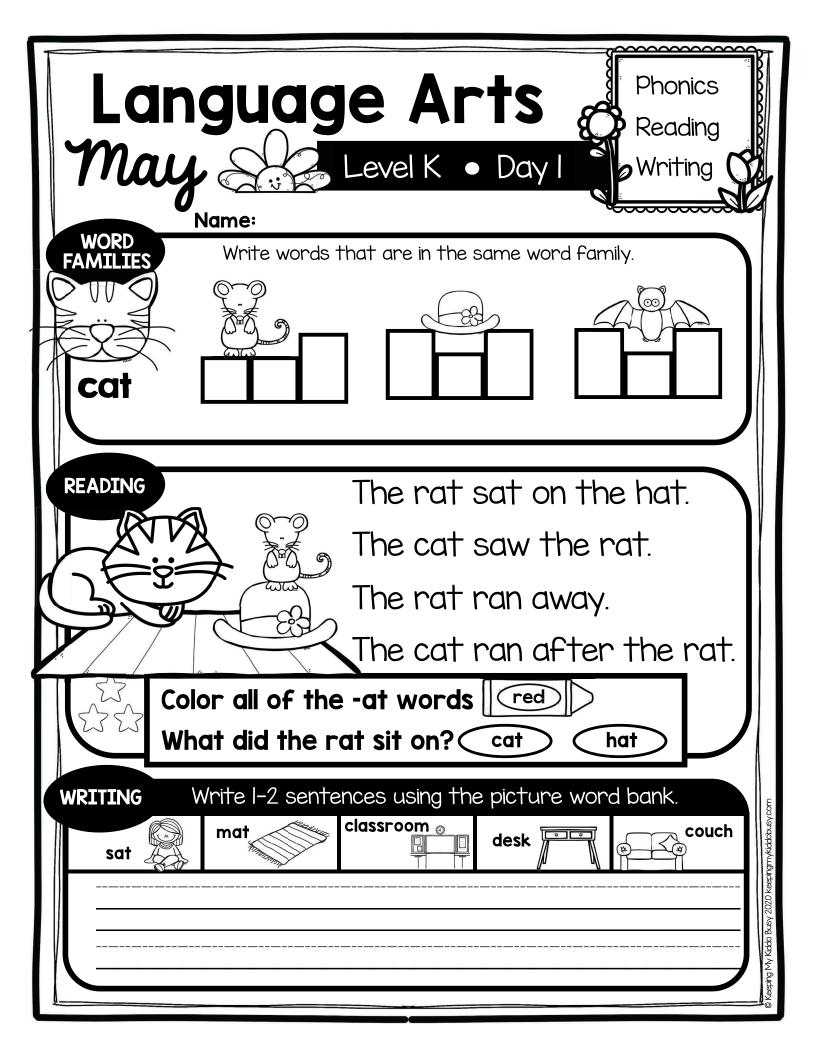
**SHAPES** 

Trace it











More/Less
Place Value
Fact Families
Shapes

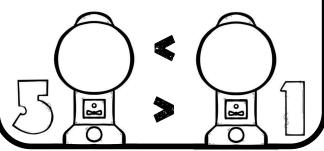


Level K • Day 2

Name:

MORE On LESS

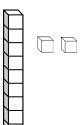
Draw the correct number of gum balls.
Color the machine that has more.



PLACE VALUE

Count how many tens sticks.

Count how many ones.



tens ones

FACT FAMILIES

Use the numbers shown to write fact families.



7



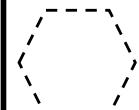
**SHAPES** 

Trace it



Draw it

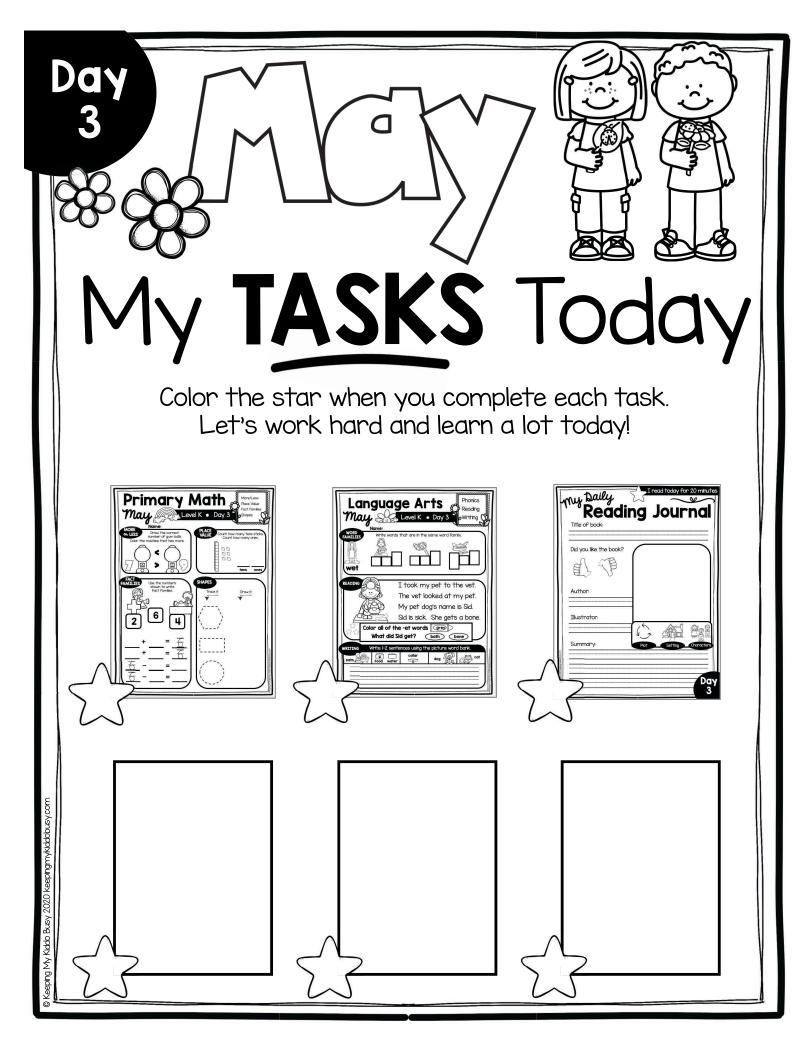






Busy 2020 keepingmykiddobusy.cor

#### Language Arts **Phonics** Reading Level K • Day 2 Writing Name: WORD FAMILIES Write words that are in the same word family. ten **READING** I am ten years old today! I got a new pen. I love my new, red pen. I can draw with my red pen. Color all of the -en words What color is his pen? yellow Write I-2 sentences using the picture word bank. **WRITING** cake balloons present birthday friends



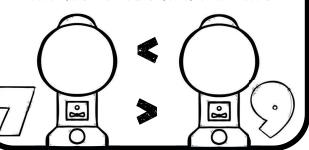
May Level K • Day 3

More/Less
Place Value
Fact Families
Shapes

#### Name:

MORE On LESS

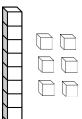
Draw the correct number of gum balls.
Color the machine that has more.



PLACE VALUE

Count how many tens sticks.

Count how many ones.



tens ones

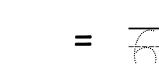
FACT FAMILIES

Use the numbers shown to write fact families.



ا [2



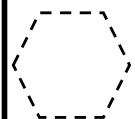






**SHAPES** 

Trace it

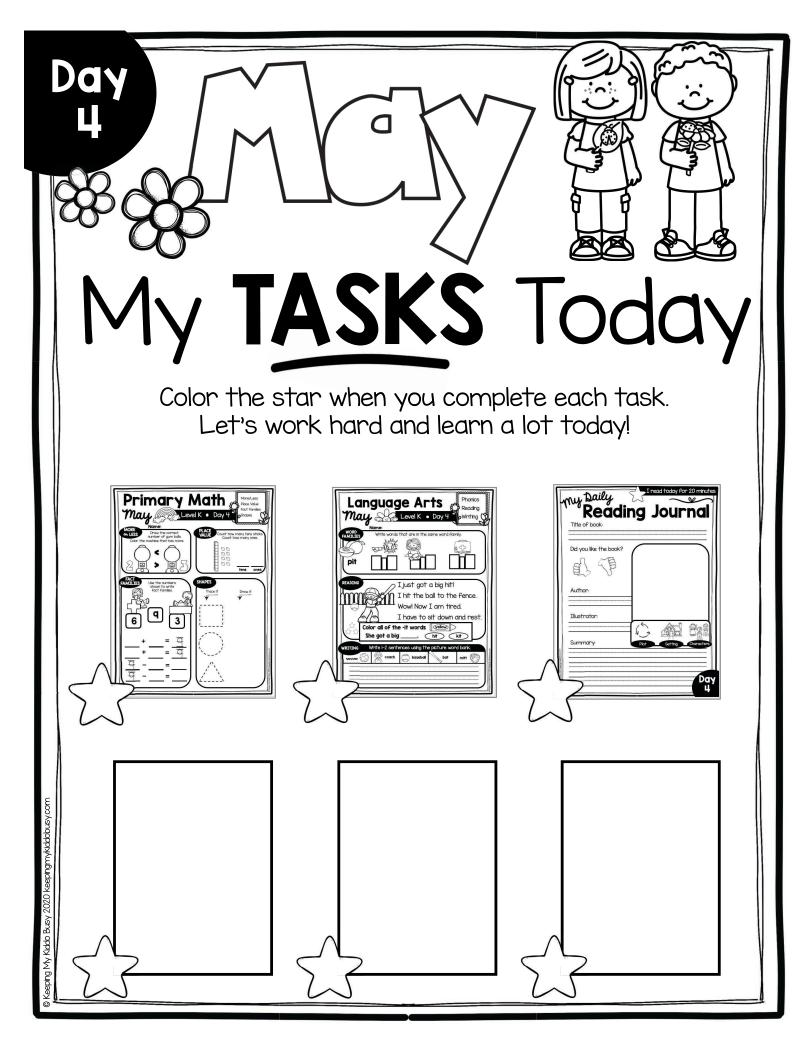








### Language Arts **Phonics** Reading Level K • Day 3 Writing Name: WORD FAMILIES Write words that are in the same word family. wet **READING** I took my pet to the vet. The vet looked at my pet. My pet dog's name is Sid. Sid is sick. She gets a bone. Color all of the -et words || grey What did Sid get? bath bone Write I-2 sentences using the picture word bank. **WRITING** collar dog bath A



May !

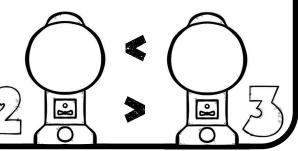
Level K • Day 4

More/Less Place Value Fact Families Shapes

#### Name:

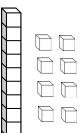
MORE or LESS

Draw the correct number of gum balls. Color the machine that has more.



**PLACE VALUE** 

Count how many tens sticks. Count how many ones.




tens ones

FACT FAMILIES

Use the numbers shown to write fact families.









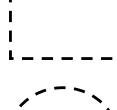




**SHAPES** 

Trace it









### Language Arts **Phonics** Reading Level K • Day 4 Writing Name: WORD FAMILIES Write words that are in the same word family. **READING** I just got a big hit! I hit the ball to the fence. Wow! Now I am tired. I have to sit down and rest. Color all of the -it words | Vellow She got a big kit Write I-2 sentences using the picture word bank. **WRITING** coach baseball bat mitt soccer



More/Less Place Value Fact Families Shapes




Level K • Day 5

Name:

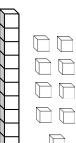
MORE or LESS

Draw the correct number of gum balls. Color the machine that has more.



**PLACE VALUE** 

Count how many tens sticks. Count how many ones.



tens ones

FACT FAMILIES

Use the numbers shown to write fact families.





SHAPES

Trace it







